

RFS' HYBRIFLEX ™ cabling solution for Remote Radio Unit (RRU) combines optical fiber and DC power for RRUs in a single lightweight aluminum corrugated cable, making it the world's most innovative solution for RRH deployments. It was developed to reduce installation complexity and cost at Cellular sites.

HYBRIFLEX™ cabling solutions allows mobile operators deploying RRU architecture to standardize RRU installation process and eliminates the need for and the cost of cable grounding

HYBRIFLEX™ Distribution Box is part of the cabling solution for Remote Radio Units. It is mounted at the top of a tower near the RRUs and acts as an interface between the riser cable and the jumper cable

FEATURES / BENEFITS

- Suitable for Outdoor or Indoor
- Up to 12 weather resistant glands
- Tethered and removeable lid



External Document Links Mounting Instruction Notes

Technical features

GENERAL SPECIFICATIONS

Product Type	Hybriflex Distribution Box
MECHANICAL SPECIFICATIONS	

Material		UV resistant Polycarbonate				
Weight	kg (lb)	3.2 (7.055)				
Dimensions (LxWxD)	mm (in)	343 x 293 x 172 (13.5 x 11.54 x 6.77)				
Mounting		Poles, Cable ladders, Walls (see mounting instructions for details)				
Type of DC Terminal		Screw terminal				

TESTING AND ENVIRONMENTAL

Storage Temperature	°C (°F)	-40 to 70 (-40 to 158)	
Operation Temperature	°C (°F)	-40 to 70 (-40 to 185)	
Installation Temperature	°C (°F)	-20 to 50 (-4 to 122)	
Standard		Wind Resistance to DIN 1055-4, Vibration and Shock test to IEC 60068-2-6, UV to ISO4892-	

CABLES SUPPORTED

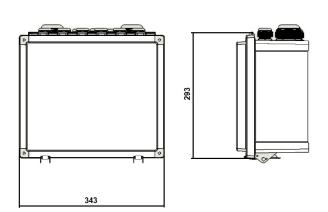
Supported F/O Connections	16 pairs DLC			
Supported DC Connections	8 pairs			
Number of Cables supported	12			
Gland Sizes	1xPG7: 3-6 mm, 8xPG21: 13-18mm, 1xPG25: 10-21mm, 1xPG36: 22-32mm, 1xPG36s 17-32n			

ELECTRICAL SPECIFICATIONS


Protection Class IP67	
-----------------------	--

DB-T1-8Z-16B-0Z-03 REV : C REV DATE : 24 Jul 2024 **www.rfsworld.com**

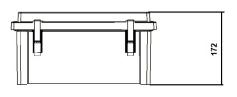




Gland Layout - Viewed from outside



	1	2	3	4	5
Gland type	PG7	PG21	PG25	PG36	PG36s
Cable Diameter (mm)	3 - 6	13 - 18	10 - 21	22 - 32	17 - 32









Mounting options

www.rfsworld.com DB-T1-8Z-16B-0Z-03 REV DATE: 24 Jul 2024 REV: C